



PRODUCT:

5050 SURFACE MOUNT RGBWW LED

FEATURES:

 $5.4 \text{ mm} \times 5.0 \text{ mm} \times 1.65 \text{ mm}$ surface-mount LED 120° emission angle

DESCRIPTION

YUJILEDS® RGBWW 5050 allows for high brightness with individual red, green, blue and white emission control in a PLCC-10 package.





ELECTRICAL-OPTICAL CHARACTERISTICS (T _A = 25 °C)								
PARAMETER	SYMBOL		VALUE			TOLERANCE	CONDITION	
		MIN.	TYP.	MAX.	UNIT	TOLERANCE	CONDITION	
	2700K	2.7		3.2	V		$I_f = 30 \text{mA}$	
	6500K	2.7		3.2	V			
Forward voltage	R	1.95		2.4	V	±0.1		
	G	2.9		3.3	V		$I_f = 20 \text{mA}$	
	В	3.0		3.4	V			
	λ_{R}	619		624				
Dominant wavelength	λ _G	518]	523	nm	±1	$I_f = 20 \text{mA}$	
	λв	465		470				
	2700K	8		13	lm		I _f = 30mA	
	6500K	9		13	lm			
Intensity	R	800		1200	mcd	±10%	I _f = 20mA	
	G	1200		2100	mcd			
	В	320		530	mcd			
Color rendering index (2700K / 6500K)	Ra	95				±1	I _f = 30mA	
TCS R9 (CRI Red) (2700K / 6500K)	R9	80				±1	$I_f = 30 \text{mA}$	
Reverse current	lr			10	μA	±0.1	$V_r = 5V$	
Correlated color temperature*	CCT ₂₇₀₀ K	2625	2700	2775	K		I _f = 30mA	
	CCT _{6500K}	6250	6500	6750	, r			
Viewing angle	201/2		120		Deg	±5	$I_f = 20 / 30 mA$	

^{*} CCT range is tested under Yuji Everfine standard equipment which shall prevail, CIE1931 chromaticity coordinate tolerance ±0.0015 as reference.

Document Number: YJWJ063

Rev Version 1.0

www.yujiintl.com





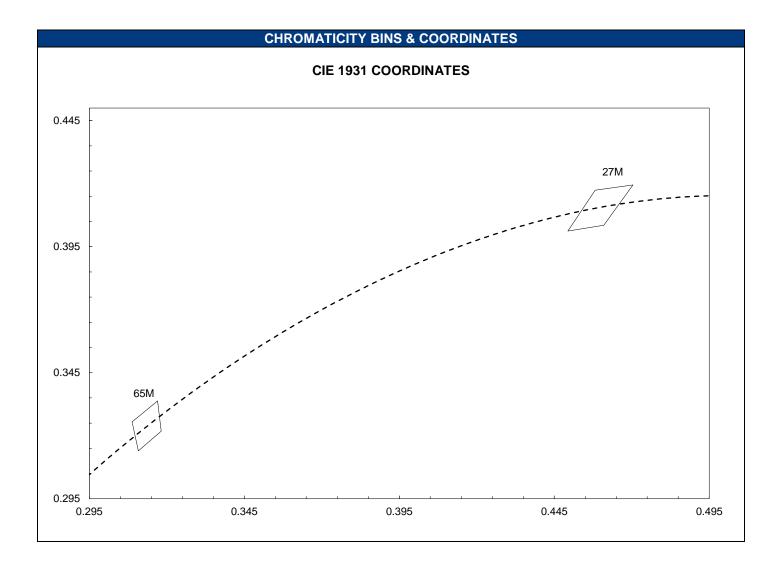
ORDERING INFORMATION						
PART NUMBER	CCT	CHROMATICITY BINS	VOLTAGE RANGE			
YJ-BC-RGBWW-5050L-G03-2765	2700K ± 75K	27M	0.2 V			
	6500K ± 250K	65M	0.2 V			
YJ-BC-RGBWW-5050L-G03-XXXX	CUSTOM					

ABSOLUTE MAXIMUM RATING (T _A = 25 °C)							
PARAMETER	SYMBOL	LIMIT	UNIT				
Power Consumption (Simultaneous)	P _D	500	mW				
	I _{FR}	I _{FR} 30					
DC Forward Current (Individual)	vard Current (Individual)		mA				
Do i diward Current (mdividual)	I _{FB}	30	ША				
	I _{FW}	40					
DC Forward Current (Simultaneous)	l _F	130	mA				
DC Forward Current (Pulsed Individual*)	I _{FP}	80	mA				
Reverse Voltage	V_R	5	V				
Operating Temperature	Topr	-40 ~ +85	°C				
Storage Temperature	T _{stg}	-40 ~ +100	°C				
Soldering Temperature**	T _{sol}	70	°C				
Junction Temperature	Tj	95	°C				
Electrostatic Discharge(HBM)	ESD	2000	V				
Reflow Cycles Allowed	-	2	-				

^{*} Pulse width ≤ 0.1ms, Duty ≤ 1/10. ** See page 5 for solder point definition.

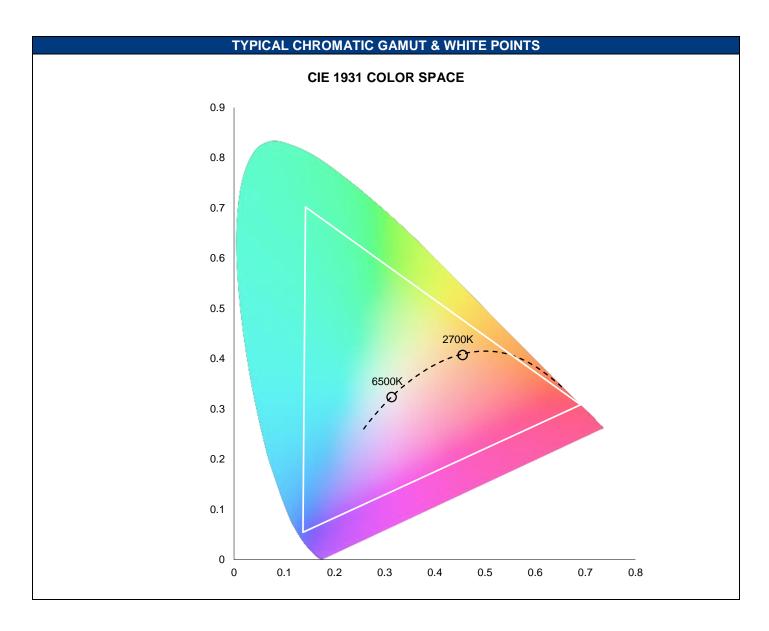


CHROMATICITY BINS & COORDINATES									
CCT BIN	DINI	CIE 1931 COORDINATES							
	DIIN	X0	Y0	X1	Y1	X2	Y2	Х3	Y3
6500K	65M	0.3088	0.3255	0.3108	0.3140	0.3182	0.3218	0.3170	0.3338
2700K	27M	0.4582	0.4174	0.4494	0.4012	0.4610	0.4035	0.4704	0.4195

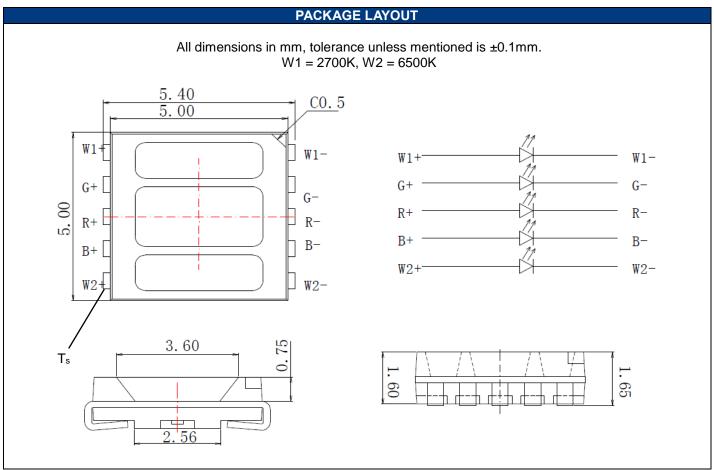



Document Number: YJWJ063 www.yujiintl.com











Document Number: YJWJ063 Rev Version 1.0





Forward Current (mA)

0 1.5

CHARACTERISTIC CURVES ALL CHARACTERISTIC CURVES ARE FOR REFERENCE ONLY AND NOT GUARANTEED FORWARD CURRENT

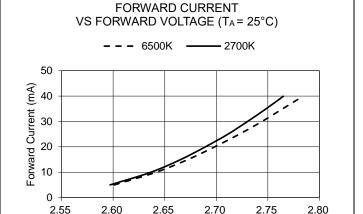
VS FORWARD VOLTAGE (TA = 25°C) R --- G B 35 30 25 20 15 10 5

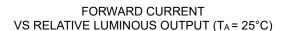
2.5

Forward Voltage (V)

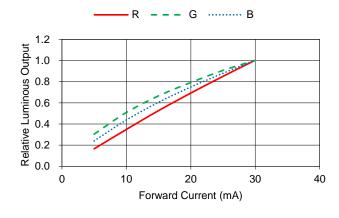
3.0

3.5



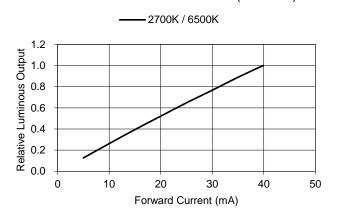



2.0



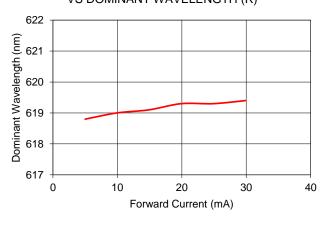
FORWARD CURRENT VS RELATIVE LUMINOUS OUTPUT (T_A = 25°C)

Forward Voltage (V)

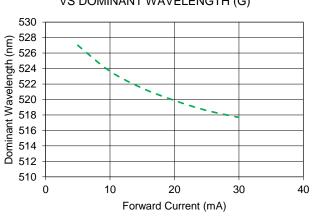




FORWARD CURRENT

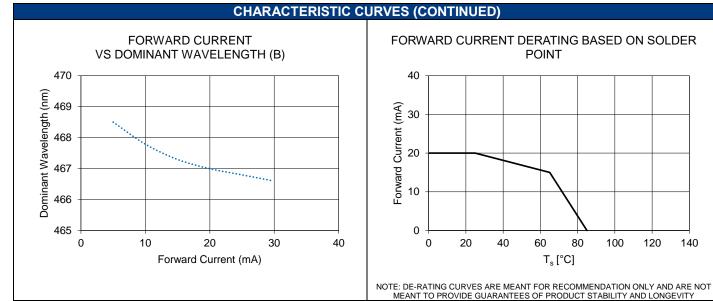


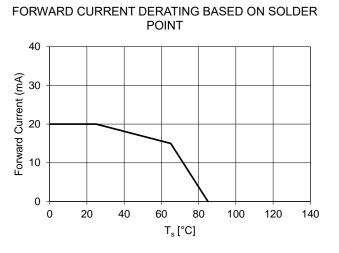
FORWARD CURRENT VS DOMINANT WAVELENGTH (G)

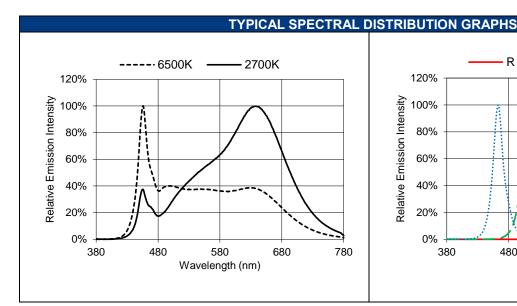


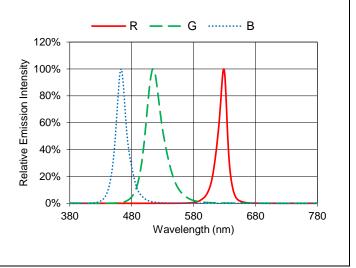


YJ-BC-RGBWW-5050L-G03 High CRI LED

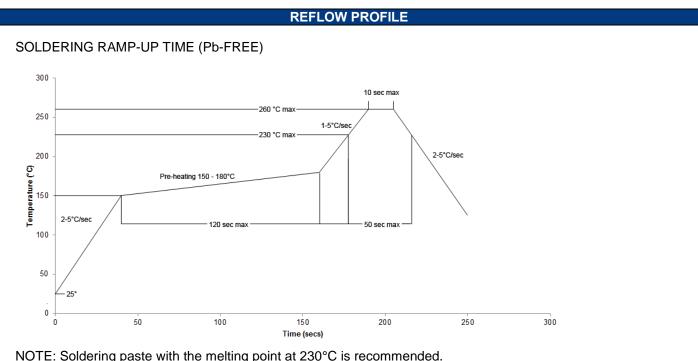












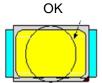
INSTRUCTIONS FOR SMT

Problems caused by improper selection of collet

Choosing the right collet is important in ensuring product quality after SMT. LEDs are different from other electronic components, as they are not only concerned with electrical output but also optical output. This characteristic makes LEDs more fragile in the process of SMT. If the collet's lowering height is not well set, it will bring damage to the gold wire at the time of collet's pick-and-place process which can cause the LED to not illuminate, flicker or contribute to other quality problems, some of which may not be immediately detectable.

Collet selection

During SMT, please choose the collet that has larger outer diameter than the lighting area of lens, in order to avoid damage the gold wire inside the LED. Different collets fit for different products, please refer to the following figures below.







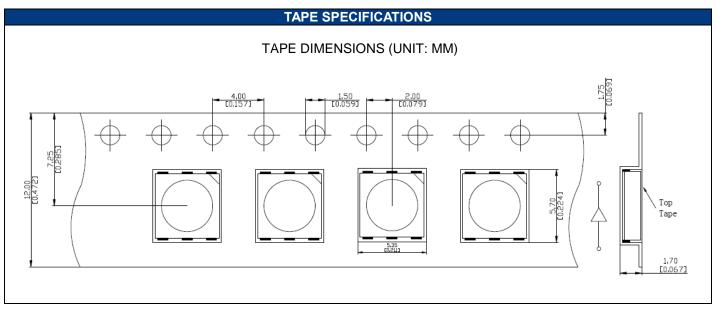
Setting the height of the collet is crucial in order to avoid damage to the top view SMD. If the collet setting is set to too low of an altitude, the collet will press down on the SMD, causing damage or breakage to the encapsulant and cause distortion or breakage of the gold wire.

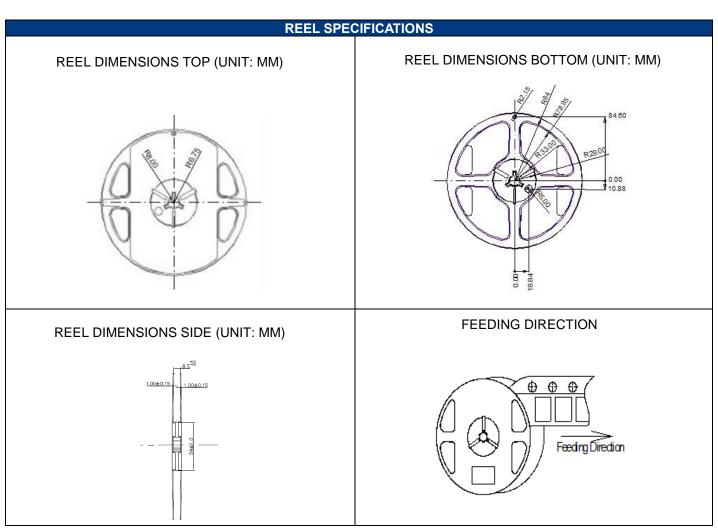
Other notes of caution:

- No pressure should be exerted to the epoxy shell of the SMD under high temperature.
- Do not scratch or wipe the lens since the lens and gold wire inside are rather fragile and cross out easy to break.
- LED should be used as soon as possible when being taken out of the original package, and should be stored in anti-moisture and anti-ESD package.
- This usage and handling instructions are for reference only.



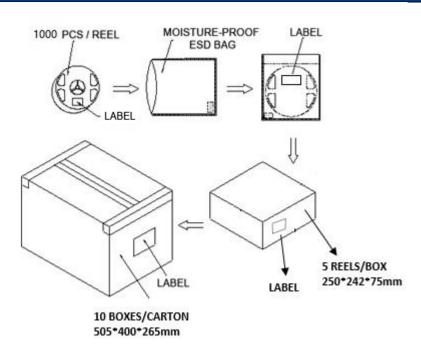












NOTES:

- 1. Reeled products (max 1,000 pcs / reel) are packed in a moisture-proof bag along with a moisture desiccant pack.
- 2. Each inner box contains up to 5 moisture-proof bag (total maximum number of SMDs is 5,000pcs). Box package size: 250 mm x 242 mm x 75 mm.
- 3. Each outer package contains 10 inner boxes. Box size: 505 mm x 400 mm x 265 mm.
- 4. Outer package is sealed with protective bubble wrap and foam. (Part numbers, lot numbers, quantity should appear on the label on the moisture-proof bag, part numbers).
- 5. This packaging merely intended as a reference for standard quantity orders only please note that actual packaging can differ depending on the order circumstances.