512 SERIES PANEL INDICATOR LED





FEATURES

- Ø12.7mm (1/2") mounting
- Nickel plated brass housing
- · Sealed to IP67 weatherproof
- Wide viewing angle smoked lens
- Internal potting
- Reverse protection diode fitted in all voltage models
- Range of LED colour options
- Range of voltage options

BENEFITS

- · Standard industrial mounting size
- · Suitable for industrial applications
- · Suitable for external applications
- · Smoked lens gives good on/off contrast ratio
- Suitable for high vibration applications
- · Protects against wrong polarity installation (voltage models)
- Suitable for status panel indication
- Manufactured with internal resistor
 - Outstanding reliability
 - Vandal resistant

MARL Part Number	LED Colour	Typical Voltage Vopr	Typical Current DC lopr	Max. Reverse Voltage	Typical LED Luminous Intensity	Typical LED Wavelength λp	Operating Temp Topr *	Storage Temp Tstg
512-501-04	Red	2.0 **	20	3	458	625	-40 to +75	-40 to +100
512-521-04	Yellow	2.0 **	20	3	440	590	-40 to +75	-40 to +100
512-532-04	Green	3.4 **	20	3	2157	520	-40 to +75	-40 to +100
512-930-04	Blue	3.4 **	20	3	452	470	-40 to +75	-40 to +100
512-997-04	Cool White	3.4 **	20	3	1359	See Below	-40 to +75	-40 to +100
512-501-20	Red	5-6	20	1000	458	625	-40 to +75	-40 to +100
12-521-20	Yellow	5-6	20	1000	440	590	-40 to +75	-40 to +100
12-532-20	Green	5-6	20	1000	2157	520	-40 to +75	-40 to +100
12-930-20	Blue	5-6	20	1000	452	470	-40 to +75	-40 to +100
12-997-20	Cool White	5-6	20	1000	1359	See Below	-40 to +75	-40 to +100
12-501-21	Red	12	20	1000	458	625	-40 to +75	-40 to +100
12-521-21	Yellow	12	20	1000	440	590	-40 to +75	-40 to +100
12-532-21	Green	12	20	1000	2157	520	-40 to +75	-40 to +100
12-930-21	Blue	12	20	1000	452	470	-40 to +75	-40 to +100
12-997-21	Cool White	12	20	1000	1359	See Below	-40 to +75	-40 to +100
12-501-23	Red	24-28	15	1000	346	625	-40 to +75	-40 to +100
12-521-23	Yellow	24-28	15	1000	330	590	-40 to +75	-40 to +100
12-532-23	Green	24-28	15	1000	1815	520	-40 to +75	-40 to +100
12-930-23	Blue	24-28	15	1000	364	470	-40 to +75	-40 to +100
12-997-23	Cool White	24-28	15	1000	1063	See Below	-40 to +75	-40 to +100
12-501-24	Red	48	12	1000	236	625	-40 to +75	-40 to +100
12-521-24	Yellow	48	12	1000	217	590	-40 to +75	-40 to +100
12-532-24	Green	48	12	1000	1360	520	-40 to +75	-40 to +100
12-930-24	Blue	48	12	1000	270	470	-40 to +75	-40 to +100
512-997-24	Cool White	48	12	1000	743	See Below	-40 to +75	-40 to +100
12-501-75	Red	110 Vac	9	1000	236 @ 12mA	625	-40 to +75	-40 to +100
12-521-75	Yellow	110 Vac	9	1000	217 @ 12mA	590	-40 to +75	-40 to +100
12-532-75	Green	110 Vac	9	1000	1360 @ 12mA	520	-40 to +75	-40 to +100
12-930-75	Blue	110 Vac	9	1000	270 @ 12mA	470	-40 to +75	-40 to +100
12-997-75	Cool White	110 Vac	9	1000	743 @ 12mA	See Below	-40 to +75	-40 to +100
		Vdc (unless stated)	mA	V	mcd	nm	°C	°C

Typical Emission Colours Cool White LED						
Х	0.275	0.28	0.29			
Y	0.27	0.28	0.30			

OPTIONAL FLYING LEAD TERMINATORS

MARL Part No. Suffix	Wire Length	Wire Colours (DC)	Wire Colours (AC)	No/Diameter of Conductors	Diameter of Insulation	Wire Specification
512-501-04 -15	150mm	Red - Anode	Brown - Live Blue - Neutral	19/0.16mm	1.2mm	Type 44, 22 Gauge High Performance Wire
512-501-04 -19	1000mm	Black - Cathode			1.211111	

NOTES

Intensities (Iv) and colour shades of white (X-Y co-ordinates) may vary between LEDs within a batch. Additional LED Colours, Voltage Options and Flying Lead lengths available for semicustom projects. Please contact our Sales Team. All LED components are supplied in anti-static packaging.

* Characteristics at Ta = 25°C. For operating temperature derating graphs, please refer to sheet 2.

** These are Current models and the voltage shown is Vf at 20mA, not Vopr. Additionally, there is no reverse protection diode in Current models.

To order please contact us on +44 (0) 1229 582 430

F +44 (0) 1229 585 155 | E sales@marl.co.uk | www.leds.co.uk





512 SERIES PANEL INDICATOR LED



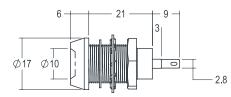
TECHNICAL CHARACTERISTICS

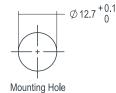
Series	Max. Power Dissipation	Panel Cutout	Nut Mounting Torque	Min. Mounting Centres	Min - Max. Panel Thickness
512	1000	12.7	1.0	19.5	1.5 - 8.0
	mW	mm	Nm	mm	mm

TECHNICAL DRAWING

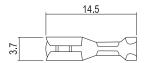
Weight (g): 22.4

Dimensions in mm (typical). Not to scale. Mounting hole to be clean and burr free. Anode termination denoted by red sleeve.



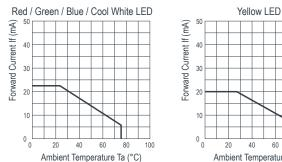


PUSH ON CONNECTOR



925-000-00 is brass tin plated - for use with 512 series lamps. Dimensions in mm (typical). Not to scale.

DE-RATING GRAPHS



MATERIALS

Body	Nickel Plated Brass
Nut	Nickel Plated Brass
Panel Seal	Viton
Lens	Polycarbonate
Encapsulation	Black Polyurethane
Lock Washer	Spring Steel
Termination	Silver Flash Coated Brass

DESIGN CONSIDERATIONS

Electro-Static Discharge (ESD)

Build up of electro-static discharge occurs in many situations involving people moving and handling products. The range of possible situations is very diverse but voltage levels as high as several thousand volts can and do arise in many individual situations. When an operator charged up to these levels handles a static sensitive device, there is a very probable likelihood that the device will be irreversibly damaged. It is essential that precautions are taken at all stages during manufacture and assembly of these products. Although LEDs were never considered to be static sensitive devices, changes in manufacturing

technology and materials used to produce higher intensity products over a large range of the wavelength spectrum have changed this. MARL has an approved system of ESD control from goods in, through production and into final packing and dispatch. MARL recommend all users of LED based products follow the current BSI guidelines for protection of electronic devices from electrostatic phenomena.

100

Voltage, Current and Temperature

The forward voltage / current value of an LED is dependent upon the ambient temperature of the environment in which it is operated. Therefore, care must be taken to operate the LED at the correct voltage / current values, depending upon the ambient temperature.

MARL should be contacted if the device is to be operated outside the temperature range specified. MARL accept no liability for any product that is operated outside the stated voltage or temperature range.



in company/marl-international-limited

RoHS Q 05480 DSN 512 Version DS002/2024. Page 2 of 2

